

SEPT

OCT

AUG

JULY

NOV

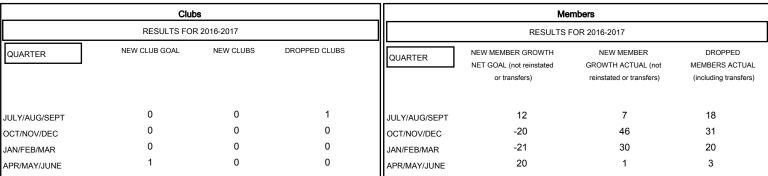
DEC

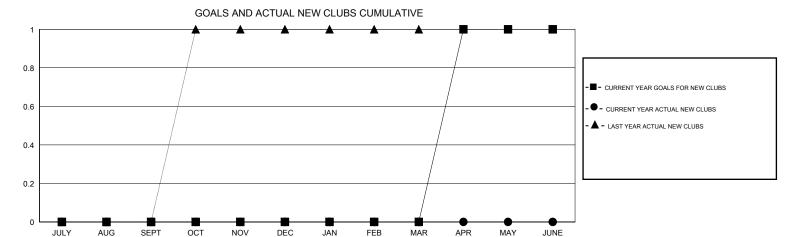
MONTHLY MEMBERSHIP PROGRESS REPORT

District 11 C2

Results as of: 4/30/2017



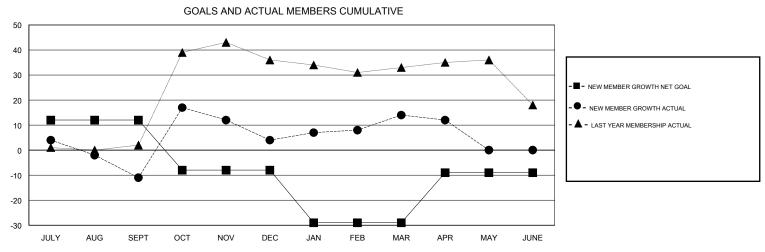




FEB

JAN

MAR



DROPPED CLUBS: 1 DROPPED MEMBERS		22 CLUBS OF 36 ADDED 1 OR MORE NEW MEMBERS	GENDER DISTRIB MALE FEMALE	634 (70.84%) 261 (29.16%)	
DECEASED	19	CLICK HERE FOR CHAIN ATIVE	TOTAL FAMILY UNIT MEMBERS		151
CLUB CANCELLED OTHER	0 53	CLICK HERE FOR CUMULATIVE MEMBERSHIP DATA	FAMILY MEMBERS PAYING HALF 78 DUES		78
TOTAL	72				